Agenda Item No:

Report To: Overview and Scrutiny Committee

Cabinet

Date of Meeting: Tuesday 13th February 2024

Thursday 22nd February 2024

Report Title: Performance Report, Quarter 3 2023/24

Report Author: Tom Swain

Job Title: Governance and Data Protection Officer

Portfolio Holder: Cllr Heather Hayward **Portfolio Holder for:** Performance and Direction

Summary: This report summarises performance against the council's

suite of KPIs reflecting the Corporate Plan 2022-24, for the

Quarter 3 period 2023/24.

This report pulls from across council services the information necessary to reflect the quarterly KPIs. Representing these in the four themes of the Corporate Plan that of Green Pioneer, Caring Ashford, Targeted Growth and the councils

underlying principles.

In addition to surrounding narrative for specific KPIs where available, this report highlights some of the key actions over the quarter where relevant to the aims and objectives of the

Corporate plan.

Key Decision: No

Significantly
Affected Wards:

None

Recommendations: Overview and Scrutiny

The Cabinet is recommended to:-

I. Consider the performance data for Quarter 3 2023/24

Policy Overview: Performance measures reflect the objectives and priorities of

The Corporate Plan 22-24.

This quarterly Performance Report acts as an opportunity to

monitor the progress made by the council against the

Corporate Plan.

Financial Implications:

None

Legal Implications: None

Equalities Impact Assessment:

Not required as the report presents information on past council performance and does not recommend any change

to council policy or new action.

Data Protection

Impact

Assessment:

Not required

Risk Assessment (Risk Appetite Statement):

Not required

Sustainability

Implications:

None

Other Material

Implications:

None

Exempt from

Publication:

NO

Background

Papers:

Corporate Plan 2022 – 2024

Contact: tom.swain@ashford.gov.uk – Tel: (01233) 330432

Portfolio Holder's Views:

These performance reports provide an opportunity to continue the monitoring and review of the council's performance against its Corporate Plan. It highlights the progress made and constraints that are influencing our short and medium term performance.

Regular review of the material included in this report ensures Members and Officers remain focused on our priorities and understand the issues that are affecting our residents, providing an early indication of the areas we may need to focus our attention on moving forward.

Report Title: Performance Report, Quarter 3 2023/24

Introduction and Background


- 1. In 2019 we embarked on a comprehensive study to inform our next Corporate Plan, envisaging that this would be developed and adopted during 2020. As our work with stakeholders was coming to a conclusion the coronavirus pandemic forced the country into lockdown in March 2020. Our Recovery Plan was developed as an interim strategic document to focus our work towards enabling a timely recovery from the pandemic, supporting residents, communities and local business.
- 2. With the start of the 22/23 financial year the Recovery Plan was superseded by the Corporate Plan 22-24. This Corporate Plan continues this journey and looks ahead, with renewed vigour, to realise the Ashford Ambition that was developed with a wide range of local stakeholders for a vibrant, caring and sustainable borough.
- 3. The Ashford Ambition is supported by three priority themes:
 - Green Pioneer Where businesses, communities and the public and third sector have come together to become carbon neutral, respect the local environment and ecology, and embrace a more sustainable way of living.
 - Caring Ashford A caring and supportive place to live, with rich heritage; thriving towns, villages and rural communities; great schools; high-quality housing; a plethora of cultural activities and events; and a strong sense of civic pride.
 - Targeted Growth A place where productive, innovative, responsible town and rural business communities offer good quality work to an agile and skilled local workforce who have embraced a culture of lifelong learning.

These along with our underlying principles provide a framework that focuses our efforts on working towards our strategic objectives.

4. These reports seeks to provide an overview of performance against the council's key performance indicators on a quarterly basis. The council's performance framework captures key performance data from across the organisation as it relates to the council's Corporate Plan.

Performance Report for the Corporate Plan 2022-24,

Quarter 3 - 2023/24



Corporate Plan Themes and Key Performance Measures

PI Sta	tus	Long 7	erm Trends
	Alert	1	Improving
\triangle	Warning	-	No Change
②	OK	•	Getting Worse

Green Pioneer

Highlights from the Quarter

Heat Networks

We are working with central government and our appointed consultants AECOM to understand the possibility of developing a District Heat Network (DHN) in Ashford.

This could help us decarbonise and move away from using fossil fuels, such as gas, and using renewable energy and waste heat to warm our buildings instead.

Ashford Borough Council has been successful in securing some funding to explore the viability of a heat network for Ashford.

Grants available to provide energy efficiency and clean heating upgrades to low-income households in Ashford

A grant scheme has been launched to provide energy efficiency and clean heating upgrades to low-income households in the Ashford borough.

Home Upgrade Grant Phase 2 (HUG2) is a new Government grant scheme to fund energy-saving upgrades for residents with 'off-grid' gas heating systems who are most likely to be impacted by the high cost of energy bills.

The grant will pay for improvements which could help local people to use less energy, reduce their carbon footprint and spend less on energy bills. The scheme is funded by the Department for Energy Security and Net Zero (DESNZ) and Ashford Borough Council has signed up to support the delivery of the scheme across the district.

E.ON has been appointed as the approved installer in this area and they will be on hand to guide customers through the application journey, helping them understand and establish eligibility for the scheme. If eligible, E.ON will identify which improvements for the home will provide the greatest benefits and arrange any necessary surveys and installations.

Quarterly Measures

	Description	Q1 2023/	/24		Q2 2023	3/24		Q3 2023	/24		Latest Note
Short Name		Value	Target	Status	Value	Target	Status	Value	Target	Status	
CP_KPI_06 Active travel plans cycling/ walking		October of Cycling a responsite now have important. The period of the review of the connection which Sustudy. Internal of with a conduction of the connection of the review of the connection o	update – Fand Walkir bility of the ethe resort t work street and has seed ewing of collepartmen ing Town) a discussion mmunicat	Following ng has mo e Projects urce and ceam forwaren - urrent Action. Route of sundertal sheld on ions plan	internal reved back and Recipacity to the travel identified from the travel as seen as	eorganisati to being the reation tea o drive this plans with (Outlet vill & Wye cro lf-funded for avel plan for ence from collanners to	on, ne m, who s n previous lage essing easibility or Staff early	January being de KCWIP (A comme launched KCC hav routes th	update - Aveloped in (Kent). unications d in the Sp ve commen	new Draf n line with a plan for A pring. nced a pul	t Active Travel Strategy is ABC LCWIP (local) and BC staff Active Travel will be blic consultation on priority the county. Frastructure Plan Let's talk

Code &	Description	Q1 2023/24			Q2 2023/24			Q3 2023/24			Latest Note
Short Name		Value	Target	Status	Value	Target	Status	Value	Target	Status	
CP_KPI_09 Recycling Rate	% of borough waste recycled or composted	53%	50%		53.33%	50%		51% (October data only)	50%		Defra's nationwide recycling league tables - Local authority collected waste: annual results tables (Historical) - GOV.UK (www.gov.uk)

Waste data from UK local authorities is reported to WasteDataFlow with statistics available at the following links. <u>WasteDataFlow Waste and recycling statistics</u>

Refuse collections Collection per 100,000 Success refuse Rate collections made.	CP_KPI_10	refuse	99.73%	99.96%	②	99.77%	99.96%	②	99.8%	99.96%	②	
	Collection Success	per 100,000 refuse collections										

New waste contract with Suez will commence on the 24th March 2024 further information available at New waste and recycling contract commencing March 2024 (ashford.gov.uk)

Waste data from UK local authorities is reported to WasteDataFlow with statistics available at the following links: <u>WasteDataFlow Waste and recycling statistics</u>

Caring Ashford

Highlights from the Quarter

Ashford's 30 year Housing Revenue Account Business Plan is balanced and affordable despite "perfect storm of pressures"

Ashford's 30 year Business Plan for its Housing Revenue Account sets out clear priorities and succeeds in balancing the books in difficult times to continue to deliver services that are important for our tenants.

Following a November meeting, Cabinet Members heard that the plan had been compiled amid a 'perfect storm' of uncontrollable external factors and pressures – higher interest rates and inflation, the multiple demands on the council caused by the Social Housing (Regulation) Act, the cost of living crisis, which is increasing temporary accommodation burdens on the General Fund, and the fact that Stodmarsh nutrient neutrality issues continue to restrict the delivery of the new homes in our affordable homes programme pipeline.

Councillors were told that the plan remains "balanced, affordable and viable" and the council is able to deliver on the construction, decarbonisation, management and tenant engagement priorities of the HRA.

Quarterly Measures

	Description	Q1 2023/24			Q2 2023/24			Q3 2023/24			Latest Note
Short Name		Value	Target	Status	Value	Target	Status	Value	Target	Status	
CP_KPI_13 b ir Food b Hygiene w Rating h	ousinesses in the corough with a food nygiene rating above	98.2%	98.5%		97.7%	98.5%		97.8%	98.5%	<u></u>	

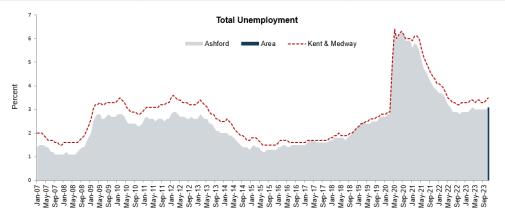
We continue to support food businesses by providing advice, signposting and taking enforcement action where necessary.

CP_KPI_17 Council Affordable Housing - New Build	No. of additional new build affordable homes delivered by council housing	0	0	10	In this quarter the council acquired 10 homes in High Halden on the site known as Wildflower Grove, or land behind Hope House. There were 6 rental and 4 shared ownership homes. 4x 3 bed houses shared ownership 2x 3 bed houses affordable rent 3x 2 bed houses affordable rent
---	--	---	---	----	--

Code &	Description	Q1 2023/24			Q2 2023/24			Q3 202	3/24		Latest Note	
Short Name		Value	Target	Status	Value	Target	Status	Value	Target	Status		
											1x 4 bed house affordable rent	
Housing Reve	enue Account	HRA Bu	siness Pla	n 2022 -2	052 includ	ding Finan	cing and A	Affordable	Homes P	ro.pdf (mo	oderngov.co.uk)	
CP_KPI_18 Council Affordable Housing - On-Street Purchases	No. of additional on-street purchase affordable homes delivered by council housing	2			1			2			The Council completed on 2 street purchases for the HRA stock in this quarter.	
CP_KPI_19 Homelessness Presentations New Triage Cases	No. of new triage cases	733			620			551			New approaches to the service throughout the period	
CP_KPI_19b Homelessness Preventions (still	where	33			33			48			Successful preventions throughout period	

Code &	• · · · · · · · · · · · · · · · · · · ·				Q2 2023	3/24		Q3 2023	3/24		Latest Note
Short Name		Value	Target	Status	Value	Target	Status	Value	Target	Status	
in accommodation)	33 Wa3										
	No. of	25			24			26			75 Completed cases since
CP_KPI_20 Disabled Facilities Grants Completed	disabled facilities grants administere d by the council										April. On course to complete 90 DFGs this year.
CP_KPI_20b Disabled Facilities Grant Spend	quarter for disabled facility	£328,26	60.04		£248,24	6.35		£286,16	3.47		

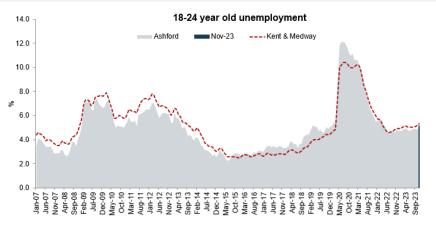
Code &	Description C	Q1 2023/24			Q2 202	Q2 2023/24			3/24		Latest Note
Short Name		Value	Target	Status	Value	Target	Status	Value	Target	Status	
CP_KPI_21 Unemployment	Unemployment figures taken monthly from Kent County Councils Economy and employment data.	3%			3%			3.1%			November (latest available data) - 3.1% or 2535 residents slight increase on previous months - Kent average 3.4% More information available within - Economy and employment data - Kent County Council



November 2023

Area	Number	Rate	Number change since last month	Percentage change since last month	Number change since last year	Percentage change since last year
Ashford	2,535	3.1%	+105	+4.3%	+205	+8.8%
Kent & Medway	39,140	3.5%	+1,000	+2.6%	+2,135	+5.8%

	Description (Q1 2023/24			Q2 2023	Q2 2023/24			3/24		Latest Note	
Short Name		Value	Target	Status	Value	Target	Status	Value	Target	Status		
CP_KPI_22 Unemployment 18-24yr olds	18-24yr olds taken monthly from the Kent	4.8%			4.9%			5.2%			November figures - 18-24 5.2% or 475 residents - increase of 30 on the previous month. Now equal to the Kent average of 5.2% More information available within - Economy and employment data - Kent County Council	



18-24 unemployment

			-	change since	-	-
Area	Number	Rate	last month	last month	last year	last year
Ashford	475	5.2%	+30	+6.7%	+30	+6.7%
Kent & Medway	7,350	5.3%	+150	+2.1%	+575	+8.5%

Code &	Q1 2023/24			Q2 2023/24			Q3 2023/24			Latest Note	
Short Name		Value	Target	Status	Value	Target	Status	Value	Target	Status	

At the previous O&S Committee, where the Q2 performance report was discussed, it was asked that more detail on what connections ABC had with the Job Centre and other partners including the College to aid with 18-24 unemployment.

We have been in contact with the Labour Market Recruitment Specialist at DWP Job Centre Ashford, and promote what DWP can offer businesses based in the borough by way of support with recruitment. Additionally we have promoted the job fair that has happened on the 24th January organised by Damian Green MP.

The Labour Market Recruitment Specialist now attends our town centre business forums ensuring Ashford Town Centre businesses can make conntact quickly to support the issue of recruitment for retail and hospitality businesses. We have also helped Netomnia (one of the broadband providers installing FTTP in Ashford) with a recruitment drive.

We can report that with regards to the College we sit on the Local Ashford College Board to co-ordinate support and activity. We also have an MOU with the College and are supporting apprentices and T – Level work placements within ABC in IT and HR. We are also working with all partners on commissioning UK Shared Prosperity Fund projects that will provide additional programmes to deliver short courses and skills to support people back into work.

The Welfare Intervention Officers and Employability and Skills Officer have regular contact with the work coaches at the Job Centre.

The Employment & Skills Officer, runs a Job Club out of the KCC IT suite at the Gateway on a Friday morning and runs another Job Club on a Monday morning out of JCP (opposite International House).

Additionally we help to run the Employment & Training forum which currently has over 50 members.

Code &	Description	Q1 202	3/24		Q2 2023	3/24		Q3 2023	3/24		Latest Note
Short Name		Value	Target	Status	Value	Target	Status	Value	Target	Status	
CP_KPI_26 Benefit Change of Circumstance Processing		2.1	10	Ø	2.29	10	②	2.3	10	②	Benefit change of circumstance and new claim processing times continue to remain on target.
CP_KPI_27 Benefit New Claim Processing Time	Average time taken to process a new benefit payment claim in no. days	24.94	28	②	21.11	28	②	20.69	28	②	Benefit change of circumstance and new claim processing times continue to remain on target.
CP_KPI_30 Number of tickets sold local lottery Scheme	Number of tickets sold local lottery scheme – generating x amount.	56,306	tart of sch		70,563 t	art of sche ickets sold ickets sold	t	78,655 1	art of sche cickets solo cickets solo	t	

A total of 78,655 tickets have been sold since the scheme began to the end of 2023. 10,573 were sold in the last quarter. Sales remain consistent across the quarters. An additional month of sales was counted in the previous quarter and actual ticket sales for Q2 were 11,862 rather than the 14,257 reported.

Code &	Description	Q1 2023	3/24		Q2 2023	/24		Q3 2023	Latest Note		
Short Name		Value	Target	Status	Value	Target	Status	Value	Target	Status	
CP_KPI_32	Support to 'vulnerable' groups	Latest d 2023	ata from F	reedom le	eisure's qu	uarterly mo	onitoring r	eport cov	ering - 1st	Septembe	er 2023 to 30th November
Support to	through	New in	this quar	ter:							
Support to 'vulnerable' groups through leisure centre activity	through leisure centre activity	• Wall sess outd • Sen dem the vopport to ruto try • One Hear State • Wall the vopport • Switcher • Wall isola • Ken	king Cric sion set up door game sory Foo nographic. whole of k ortunity to ugee Cric un an indo y or conting y or conting y or conting You Ken dium to de g projects m School nce to lead king Foot Walking P k 2 Jog: A ation.	ket: An expo, working the club is cent. A safe relax and ket: Work or Cricket aue playing it: A partner and Block iver the safe rogramme the conditions of t	ford Sensis the only se and well have funding in partices a sport the ership has a sport the ership and estable ership ership and estable ership	ory Footba ory Footba one in Ke looming er tnership w or the loca hey love. s been set re checks ks at both intinuing to on of more ions that to ablished p	Kent Crick all Club rulent to offer rith Kent Coll refugee up with Offer the cell for the cell redom offer grow, profeschools to ake place he Ashford roject at June	ns a week this type t, that giv cricket Col communit ne You K ntre mem Leisure v oviding the to have m twice a w Contract ulie Rose	kly footballe of sessiones both the mmunity Trus given for modern for modern for e opporturiore children for ek, a key stadium to stadium to stadium to session for extensiones for extensione	It. A slowed seed that attract and that attract a we were the local and the seed that tackles that tackles are seed to that tackles that tackles are seed to the seed tackles that tackles that tackles the seed to the seed tackles the seed to the seed tackles tackles the seed tackles tackles the seed tackles tackles the seed tackles tackle	een a weekly walking cricket d-down version of the specifically targeted at a key lets participants from across ants and parents an ekly session has been set up all community the opportunity is to the Stour to deliver NHS also links up with Julie Rose many local children the swim in place for next year. of the planned expansion of inactivity, loneliness and JK to offer sports

Code & Description		Q1 2023	3/24		Q2 2023/24			Q3 2023	/24		Latest Note
Short Name		Value	Target	Status	Value	Target	Status	Value	Target	Status	

Freedom Leisure at the Stour Centre - Presentation providing information regarding overall service delivery including general maintenance and cleanliness, given to O&S committee in November.

Targeted Growth

Highlights from the Quarter

Ashford's stag mural nominated for "Best Mural in the World 2023"

"Flamboyant Fawn", the giant mural of a stag painted by artist Curtis Hylton in Ashford Town Centre (Kent), has been nominated for the Best Street Art in the World Award, via Street Art Cities.

Street Art Cities, who receive daily uploads from over 1200 cities, announced their shortlist for the Best Street Art in the World for 2023 this week, with entries from Brazil, Portugal, Hong Kong and more.

Ashford's stag won the "Best in March" category last year, so it would be an incredibly accolade to win the "Best in the World". The stunning large-scale artwork on the side of Bucksford Law, in Hylton's signature style, shows a proud young stag standing in brushland amidst autumnal ferns, curiously watching a nearby pheasant.

The Ashford Unframed Mural Festival, curated by Accent London and The London Mural Company, ran throughout April 2023 and saw 18 pieces of street art create a mural trail around the town centre. The majority of the pieces are still in situ and the trail map is still available via loveashford.com

Grants now available for rural businesses and communities in the Ashford borough

Ashford Borough Council has successfully secured funding from UK Government's Rural England Prosperity Fund (REPF) following our proposed Plan for how we would spend our allocation being accepted.

Alongside the allocation of the UK Shared Prosperity Fund (UKSPF), Ashford Borough Council has been awarded £593,000 REPF funding, specifically to support rural areas in the borough up to March 2025.

Following consultation with a wide range of stakeholders and expressions of interest, Ashford's REPF plan, approved by government, sets out four capital grant schemes aimed at filling gaps in support for businesses and organisations and deliver on REPF objectives. These are:

Rural Green Business Grant – to provide grants to support energy efficiency or energy transition projects in commercial premises in rural parts of the borough.

Rural Electric Vehicle Charging Point Grant – to provide grants to support the installation of Electrical Vehicle Charging Points at publically accessible parking sites in rural areas of the borough.

Rural Place and Provenance Grant – to provide grants to support rural food and drink producers, hospitality and tourism attractions or venues to increase productivity and sustainability for businesses, support the creation of start-up spaces and tackle the 'Last Mile' challenge in rural areas.

Community Amenities Grant (Round 2) – to provide grants using REPF and UKSPF funding for improvements to community infrastructure such as village halls or outdoor play areas. Following a successful first round for the 2023/24 financial year, further UKSPF and REPF funding has been allocated for projects proposed in the 2024/25 financial year.

Ashford's Carnival of the Baubles brings thousands of people into the Town Centre

On Saturday 25 November, thousands of residents lined the streets of Ashford Town Centre as the Carnival of the Baubles once again kicked off the festive season.

The day was fun-filled from start to finish, with the team from Made in Ashford running craft workshops at the bandstand and performances throughout the day to keep the crowds entertained on what indicators show was the busiest day in the Town Centre for many years.

The crowds then gathered at Elwick Place, where performances from TheatreTrain Ashford, Circadian and other local dance schools entertained the crowds before the team from Elwick Place illuminated the plaza with a spectacular lights switch on.

Farrah the Fox, a giant mechanical puppet, then appeared, music filled the air and the confetti cannon signaled the beginning of the procession of lights, which alongside Farrah, was led by students from TheatreTrain Ashford and the man himself, Father Christmas, who danced his way up the street greeting the crowds.

New schemes launched to support businesses in the borough

Ashford Borough Council has launched three new schemes to support businesses in Ashford Town Centre and the wider borough.

Ashford Town Centre Business Grants

The new town centre business grants scheme, will provide businesses the opportunity to apply for funding support to bring empty premises back into use and enable improvements to their current properties.

Following on from the success of the Ashford Town Centre Support Grant in 2021/22, Cabinet agreed in July, to use £140,000 of section 106 funding (from the Designer Outlet expansion) to deliver this grants scheme.

The other two schemes are both Government funded through the UK Shared Prosperity Fund (UKSPF) and are aimed at supporting businesses not just in Ashford Town Centre but also the wider borough.

Ashford Borough Voluntary, Community, and Social Enterprise Support programme

The council has joined forces with Social Enterprise Kent to launch an initiative aimed at providing critical support to the thriving community of charities and social enterprises within the Ashford Borough.

On the Map: Ashford and Tenterden's Visitor Economy Programme

The council has also joined forces with Visit Kent to launch the On the Map project which has been designed to support the development of new visitor experiences that showcase the incredible local produce available in the borough. The aim is to create exciting new products and experiences by linking together different types of visitor economy businesses – both existing and start-ups.

Quarterly Measures

	Description	Q1 2023	/24		Q2 2023	Q2 2023/24			3/24		Latest Note
Short Name		Value	Target	Status	Value	Target	Status	Value	Target	Status	
CP_KPI_33 Business survival - current vacancy rates	Business survival, measure based upon our business rates records Current Vacancy rates	9.2%			9.4%			9.9%			

Business survival, measure based upon our business rates records comparing the total number of rated premises against those which have an empty property exemption or relief applied to their accounts.

Date	No of props	Exemptions	Empty 'Reliefs'
01-Jul-23	5437	306	197
01-Oct-23	5442	298	217
01-Jan-24	5452	320	222

Code &	Description	Q1 2023/24			Q2 202	Q2 2023/24			Q3 2023/24			Latest Note		
Short Name		Value	Target	Status	Value	Target	Status	Value	Target	Status				
CP_KPI_34	Ashford town centre vacancy rate	15.2%			15.2%			14.3%			Date	Total number of units surveyed	Number of units vacant	% of units vacant
Ashford town centre vacancy rate											Oct-21 Jan-22 Apr-22 Jul-22 Oct-22 Jan-23 Apr-23 Jul-23 Oct-23	331 331 332 335 335 335 335 335 335	51 49 51 52 50 51 48 51 48	15.4% 14.8% 15.4% 15.5% 14.9% 15.2% 14.3%

The area surveyed is the High Street, Middle Row, New Rents, North Street, Bank Street, Tufton Street, County Square, Park Mall and Elwick Place. This is surveyed manually quarterly.

Vacancy rates peaked at 20% in September 2020, due to the effects of the Coronavirus pandemic. Although improved from the low, vacancy rates remain significantly above the previous low of 8% in November 2017, and remain above national benchmarks, which were 11.2% at the end of 2023.

<u>Ashford Town Centre Reset - Strategy Action Plan.pdf (moderngov.co.uk)</u> Ashford Town Centre Business Grants (moderngov.co.uk)

CP_KPI_35 Contribution to budget	from commercial investments	85%	91.6%		Figure based on Ellingham, Carlton Road, Elwick Place, International House, Matalan and Wilkos.
----------------------------------	-----------------------------------	-----	-------	--	--

	Description	Q1 2023/24			Q2 2023/24			Q3 2023	/24		Latest Note
Short Name		Value	Target	Status	Value	Target	Status	Value	Target	Status	
figures provide part of counci budge books.	ded as of the cils et										

The Corporate Property Annual Performance Report 2022/23 reviewing revenue performance of the Council's corporate property portfolio during the financial year, as well as advising on its expected future performance: Report Title: (moderngov.co.uk)

Fall in anticipated collections due to the vacancy of the formal Wilkos site and a lower than anticipated collection figures for Elwick Place.

Vacancy rates (in our corporate property) vacancy rates (in our corporate property)	10.5%	9.3%	9.4%		
	Site	Square foot let	Total square foot	Percentage let	

Site	Square foot let	Total square foot	Percentage let
Ellingham	60,897 sf	64,397 sf	94.6%
Carlton Road	42,065 sf	42,065 sf	100.0%
Elwick Place	92,486 sf	104,391 sf	88.6%
International House	65,087 sf	76,714 sf	84.8%
	260,535 sf	287,567 sf	90.6%

Code &	Description	Q1 2023	3/24		Q2 2023	3/24			Q3 2023	/24		Latest Note	
Short Name		Value	Target	Status	Value	Targe	et St	atus	Value	Target	Status		
•	at we acquire and regenera			ase note	Park Mall	and the	Comn	nercial	Quarter a	re not inc	luded as t	hese were purchased for	
CP_KPI_38 Digital uptake - % of total council /% Increase transactions completed electronically.	of total council /% Increase transactions completed electronically	90.95	80		90.97	80	•		95.63	80		95.63% December - A lot of bin collection views over the Christmas period which has resulted in a higher average digital uptake figure.	
			Month		Digital Transactions	5	Calls	Total Trans	actions	Digital Uptake			
				Oct-23		72196	6441		78637	91.8	1%		
				Nov-23		71920	5970		77890	92.3	4%		
				Dec-23	1	01202	4630		105832	95.6	3%		

Code &	Description	Q1 2023/	24		Q2 2023	/24		Q3 2023/24			Latest Note
Short Name		Value	Target	Status	Value	Target	Status	Value	Value Target Status		
CP_KPI_39	Social media engagement		June)		Q2 (July-	Sept)		Q3 (Oct – Dec)			
Social		Impressi			Impressions:			Impressions:			
media engagement		Facebook: 572,290 Twitter ('X'): 57,012 Nextdoor: 102,792 Instagram: 8,588			Facebook: 584,786 Twitter ('X'): 18,881 Nextdoor: 99,279 Instagram: 2,760			Facebook: 620,668 Twitter ('X'): 24,478 Nextdoor: 121,755 Instagram: 6,865			
		Follower	s:		Follower	rs:		Follower	s:		
			•			,			•		

Ashford Borough Council's Communications team is responsible for managing the council's social media accounts. Our most active platforms that residents can engage with the council on, include Facebook, Twitter, Nextdoor and Instagram.

The data will allow the Council to better understand the needs of our residents and ensure that our social media strategy is shaped by the results of the data.

With circa 50,000 combined total followers across all ABC social platforms, the Communications Team are also actively exploring methods to further grow each platform through various digital tools so that they can effectively reach more residents across the borough, including those in rural areas.

Code &	Description	Q1 2023/24			Q2 2023	Q2 2023/24			/24		Latest Note
Short Name		Value	Target	Status	Value	Target	Status	Value	Target	Status	
CP_KPI_41 Parking usage	Parking usage Ashford and Tenterden car parks	262,691			307,984			323,630			

To help encourage footfall into the borough, two full weekends of free parking was provided in all car parks in Ashford and Tenterden during December, this is reflected in a drop in the income figures for the period.

Ashford Town Centre income -

Period	Status	Value
December 2023	244	£169083.74
November 2023	244	£227068.92
October 2023	244	£220299.20

Tenterden icome –

Period	Status	Value
December 2023	214	£86705.25
November 2023	244	£99106.23
October 2023	244	£95309.85

Our Principles

Highlights from the Quarter

Government tells UK traders that Ashford will be responsible for SPS checks at Sevington Border Control Post

The Department for Environment, Food and Rural Affairs (Defra) has written to British businesses who trade with Europe to explain that Ashford Borough Council will be the enforcement authority responsible for Sanitary and Phytosanitary (SPS) checks at Sevington Border Control Post. These measures ensure that food traded is safe to eat, and that animals and plants are free from pests and disease.

Full Council decision on Civic Centre move proposals

Ashford Borough Council's proposed relocation from the Civic Centre to International House was endorsed by councillors at an Extraordinary Meeting held in November.

Now the plans have been approved, it will mean that the council will save around £1.3m per year, without impacting on services delivered to our residents.

Earlier this year the council announced the authority is looking at the possibility of relocating from the Civic Centre offices, as part of wider budget saving ideas. The council confirmed it is facing some significant budget challenges over the coming years.

Council renews pledge to lead the way in broadband provision

A review of Ashford Borough Council's commitment to improving broadband and digital connectivity has highlighted many successes over the past year – and identified that more needs to be done to ensure that all local residents and businesses benefit from access to fast and reliable internet connections.

A report to Cabinet in September reminded members that the council has been pro-active in its approach to improving broadband and digital connectivity for many years – a policy that is embedded in the Local Plan and which forms a cornerstone of ABC's own Corporate Plan.

Quarterly Measures

Code &	Description	Q1 2023	/24		Q2 2023	/24		Q3 2023	/24		period - 2 answered outside the required 20 working day window. Government finance
Short Name		Value	Target	Status	Value	Target	Status	Value	Target	Status	
FOI Response Rate	% of freedom of information requests responded to within 20 working days	99%	95%		98%	95%		98%	95%		178 requests received in the period - 2 answered outside the required 20 working day window.
CP_KPI_43 Business Rates Collection	% of national non-domestic rates collected by the council -cumulative figure per month	29.1%	24.75%		57.13%	49.5%		82.28%	74.25%		Government finance including Ashford Borough Council, covering borrowing and investment, capital payments and receipts, local Council Tax support, quarterly revenue outturn and receipts of Council Taxes and national nondomestic rates are available here
CP_KPI_44 Council Tax Collection Rate	tax collected - cumulative	30.03%	24.57%		57.83%	49.14%		85.4%	73.71%		

Code &	Description	Q1 2023/24			Q2 2023/24			Q3 2023/24			Latest Note
Short Name		Value	Target	Status	Value	Target	Status	Value	Target	Status	

At the previous O&S Committee, where the Q2 performance report was discussed, it was highlighted that the Council tax collection amount was slightly lower than in previous years (for the previous Q4 period).

In terms of council tax collection, it is important to remember that the figure reported relates to **in-year** collection only (e.g. amount of 2023/24 council tax due that is collected in the 2023/24 year). Once the year has passed, the actual collection figure will continue to increase and eventually be over 99% (i.e. in future years, arrears are collected by the Recovery Team).

Our in-year collection has been as follows (98.25% has always been a deliberately challenging target, and one that was unrealistic during the covid years)

Year End	Actual	Target	Variance
March 2018	98.17%	98.25%	-0.08%
March 2019	98.11%	98.25%	-0.14%
March 2020	98.10%	98.25%	-0.15%
March 2021	96.70%	98.25%	-1.55%
March 2022	97.40%	97.60%	-0.20%
March 2023	97.50%	98.25%	-0.75%

As for this year, we are currently on track to collect a similar level to last year, most likely somewhere between 97.5 – 97.75%. This is **in-year** collections.

	Description	Q1 2023/	/24		Q2 2023/24 Q3 2023/24					Latest Note	
Short Name		Value	Target	Status	Value	Target	Status	Value	Target	Status	
CP_KPI_46 Gas Safety Certificates	with up to date gas	100%	100%		100%	100%		100%	100%		

Our homes must meet the needs of local people of all ages, incomes and abilities to live sustainably and safely, our target is 100% and there is reviewed focus to achieve this consistently with a zero tolerance approach to access issues.

CP_KPI_47	9.68 days	9.8 days	•	Sickness absence per employee Q3 2023/2024 01 October 2023 to 31
Number of days sickness per full time equivalent				December 2023.

A total of 1,267.02 days were lost due to sickness absence during the quarter 01.10.23 to 31.12.23; annualised this figure would be 5,068.08. FTE at 31.12.23 was 491.66. Therefore, total days sickness per FTE (annualised for a 12-month period) equals 10.3 days. Please note that this is a winter quarter which has been annualised and absence levels are higher during this peak period of seasonal illnesses

Annual Sickness Report 202223.pdf (moderngov.co.uk)

Code &	Description	Q1 2023	/24		Q2 2023	/24		Q3 2023	/24		Remains on target.
Short Name		Value	Target	Status	Value	Target	Status	Value	Target	Status	
CP_KPI_48 Average Speed of Customer Service Calls Answered	Average wait time for customer service calls	0h 01m 12s	0h 01m 38s		0h 01m 20s	0h 01m 38s		0h 00m 48s	0h 01m 38s		Remains on target.
CP_KPI_51 number of ongoing litigation/ court proceedings (volume measure)	number of ongoing litigation/ court proceedings (Volume measure)	matters = further du claims) Number doosts have	umber of ongoing litigation atters = 167 (increase ther due to disrepair aims) umber of cases where sts have been awarded painst ABC = 0			of ongoing = 140 of cases v ve been av ABC = 0	vhere	matters =	of cases v	vhere	Measure covers those litigation/court proceedings being furthered by legal services.

Code &	Description	Q1 2023	/24		Q2 2023/24			Q3 2023	/24		Latest Note
Short Name		Value	Target	Status	Value	Target	Status	Value	Target	Status	
CP_KPI_52	number of new 106 files opened	Number opened -	of new 100 - 4	6 files	Number of new 106 files opened – 3			Number of new 106 files opened – 9			
number of new 106 files	·	Number of Draft 106 agreements sent out – 1			Number of Draft 106 agreements sent out – 5			Number of Draft 106 agreements sent out – 2			
opened		Number complete	of 106 cas ed - 0	ses	Number complete	of 106 cas ed - 2	ses	Number of 106 cases completed - 2			

Code &	Description	Q1 2023	2023/24		Q2 2023/24			Q3 2023/24			Latest Note
Short Name		Value	Target	Status	Value	Target	Status	Value	Target	Status	
CP_KPI_53 Planning Application Approvals	applications approved	87% revised figure	90%		86%	90%		80%	90%		

The national average performance for the percentage of planning applications approved is usually around 87 to 88%. Last July, the Council published its Good Practice Guide for non-major planning applications in order to ensure that cases are determined within statutory time periods in the large majority of cases. As expected that, in the short term, has resulted in more refusals being issued than previously as cases have been determined within statutory timescales rather than extended through one or more 'extension of time' agreement with the applicant.

As demonstrated elsewhere this has led to a continued fall in the number of live planning applications being handled by the Service and a gradual erosion of the application backlog that had built up previously. The additional capacity this has afforded within the service has enabled the limited re-introduction of the non-major pre-application advice service at the start of January 2024. This will enable more applicants to seek informal officer advice prior to a formal application being submitted which, in turn, should see a greater proportion of submitted applications being acceptable in principle. Officers will closely monitor the success rate in appeal decisions on refused applications to ensure that the balance between timeliness and quality in decision-making is retained.

It is worth stating that if the Council were to refuse applications that are constrained by Stodmarsh and which have no potential to deliver the necessary mitigation on-site, then the value of this indicator would be lower, hence it remains appropriate to hold those schemes that are otherwise acceptable in planning terms pending a strategic nutrient mitigation solution becoming available, rather than determine them.

Code & Short Name	Description	Q1 2023/24			Q2 2023/24			Q3 2023/24			Latest Note
		Value	Target	Status	Value	Target	Status	Value	Target	Status	
CP_KPI_54 Speed of Major Planning Application Decisions	applications determined within 13 weeks (or	44% - revised figure 67%	65%		67% - revised figure 69%	65%		88%	65%		
% of major planning applications determined within 13 weeks amended to reflect 24 rolling month	% of major planning applications determined within 13 weeks amended to reflect 24 rolling month	63% - revised figure 71%	75%		66% - revised figure 74%	75%		65%	75%		End of Q2 23/24 signified the end of the most recent designation review period (21-23). This is a 24 month period measuring performance of the LPA on speed of determination for major applications. The designation threshold is 60%.

Code & Short Name	Description	Q1 2023/24			Q2 2023/24			Q3 2023/24			Latest Note
		Value	Target	Status	Value	Target	Status	Value	Target	Status	

The latest data tables on local government Planning including Ashford Borough Council, covering the speed and quality of planning decisions are available at the following link: <u>Live tables on planning application statistics</u>

A review of the data published in those data tables flagged up some inconsistencies with those published for the same indicators on Pentana and the revised figures reported above now reflect consistent data reporting. As the number of major applications being determined is small (often single figures each quarter), a small inaccuracy leads to a magnified change in the percentage. In practice, only 6 decisions had been incorrectly reported on Pentana in this category.

Performance in Q3 for this indicator was good (88%) and maintains the Council's position against the rolling 24 month target where it should be noted that the Government minimum target is 60%.

	% of minor	77% -	75%	87% -	75%	80%	75%		
CP_KPI_55	and other	revised		revised					
	planning	figure		figure					
Speed of	applications								
		78%		84%					
	within 8								
Application									
	within such								
	extended								
	period as								
	has been								
	agreed in								
	writing								
	between the								
	applicant								
	and the								
	council).								

Code & Short Name	Description	Q1 2023/24			Q2 2023/24			Q3 2023/24			Latest Note
		Value	Target	Status	Value	Target	Status	Value	Target	Status	
% of non majors determined	determined within 8 weeks amended to reflect 24 rolling month	84%	80%		84% - revised figure 83%	80%		83%	80%		

The latest data tables on local government Planning including Ashford Borough Council, covering the speed and quality of planning decisions are available at the following link: <u>Live tables on planning application statistics</u>

As in the previous table, minor inconsistencies in the reporting of data have been regularised and the revised figures above reflect those reported to Government in formal performance returns. For non-major application performance, this is inconsequential.

Performance in determining non-major schemes has dipped slightly in Q3 but remains above target. This will be as consequence of focusing on the determination of a number of older cases where extensions of time could not be agreed with the applicant (usually in a 'refusal' scenario). The introduction of the Good Practice Guide last July is expected to consolidate and improve performance here once 'backlog' cases are determined and reduce the reliance on agreed 'extensions of time' with applicants to achieve good performance.

Code & Short Name	Description	Q1 2023/24			Q2 2023/24			Q3 2023/24			Latest Note
		Value	Target	Status	Value	Target	Status	Value	Target	Status	
CP_KPI_56 Number of live planning casework reducing backlog	conditions	775	550		712 (541)	550		655 (471)	550		

Q3 has seen a continuation of the steady reduction in the overall caseload of live cases within the Service. Numbers of decisions being issued has consistently been higher than new cases being received and managers have been proactively working with officers to focus on the handling of older cases alongside the introduction of the Good Practice Guide to encourage the efficient processing of non-major schemes. This has allowed for the re-introduction of the non-major pre-application service at the start of 2024 and as pre-app cases are reflected in these figures, it is anticipated that the decline in overall caseload may level off as we move forward.

Nutrient neutrality requirements related to Stodmarsh lakes continue to be a significant factor that restricts the issuing of planning decisions. At the time of drafting this report, 184 live cases (inc. those at appeal) fall into this category leaving a net figure of live NON-STODMARSH cases reflected in the table (in brackets) above. This 'net' figure has now fallen well below the overall target figure. Officers will closely examine how many of these applications can provide and secure suitable nutrient mitigation so that they can be permitted whilst continuing to take other cases to the point where proposals can be agreed in all other respects pending an off-site or strategic nutrient mitigation solution.